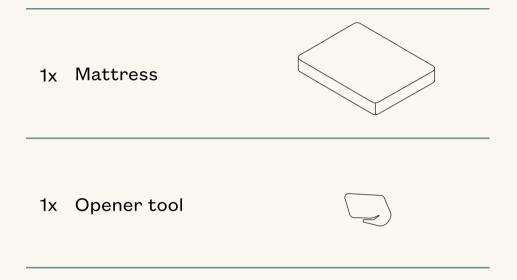


A guide to your Comfort Classic Mattress (Previously Eva Mattress)

What comes with your

Comfort Classic mattress



Before you unbox

In some cases, the mattress can unroll very quickly, so make sure to stand at the end of the mattress at all times. Keep anything you don't want to break—kids, pets, expensive ceramics—three metres away while the mattress is being opened.

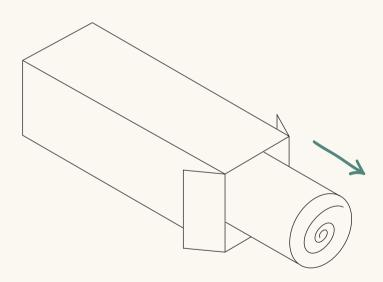
We'd love to see your unboxing video!

Instagram @eva.home Facebook @evahomeofficial

1.

Unbox

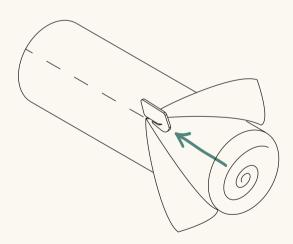
Shimmy the mattress out of the box and position it in the centre of your bed frame.



2.

Unroll

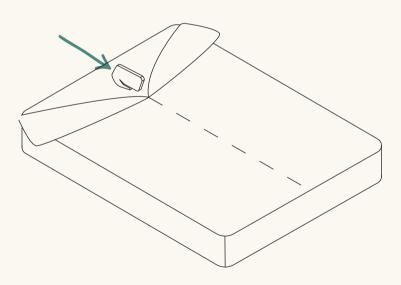
Use the tool provided (knives are not welcome here) to gently cut along the outer layer of plastic. Remove the first layer of plastic and roll out the mattress until it's flat.



3.

Unwrap

Carefully cut along the vacuum seal bag with the tool provided. Make sure your mattress is in the correct position on the bed, as it will start to expand once the vacuum seal is broken.

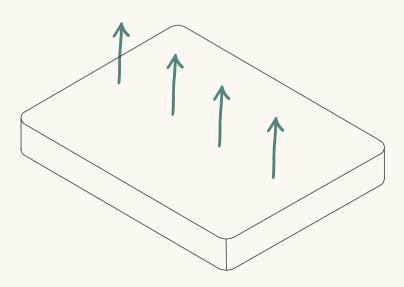




Unwind

Relax for a few hours while your mattress expands and recovers.

You can sleep on your mattress right away, but keep in mind it will take 48 hours to fully expand.



Pretty simple living.